

HARPER-ARCHER ELEMENTARY SCHOOL



ORGANIZATIONAL MEETING TUESDAY, AUGUST 29, 2023

DR. CRYSTAL J. JANUARY, PRINCIPAL




TOPICS





STAFFING UPDATES





ENROLLMENT





GROWS AND GLOWS



WELCOME NEW TRAILBLAZERS





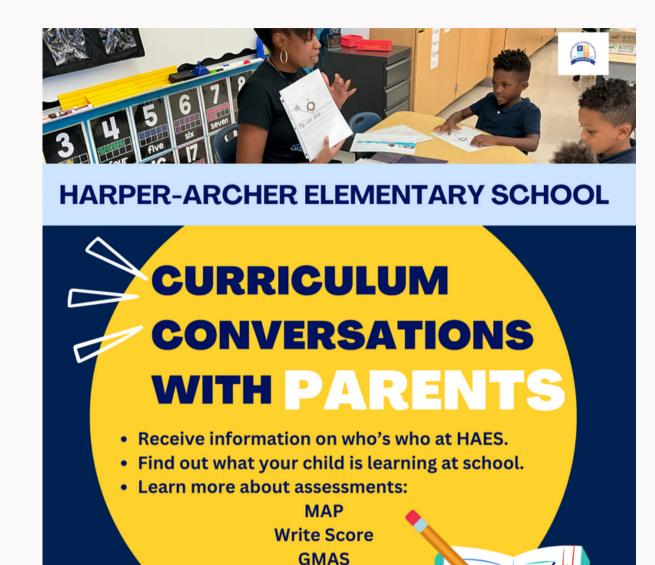
Open House Monday, July 31, 2023





Curriculum Conversations

Wednesday, September 27, 2023 4:30 PM




Wednesday, September 27, 2023 4:30 PM - 5:30 PM

Goal-setting

GROWS

- NUTRITION STAFFING
- CUSTODIAL STAFFING
- LITERACY / NUMERACY / SCIENCE CONTENT MASTERY
- STUDENT ENROLLMENT/ ATTENDANCE
- PARENTAL ENGAGEMENT






GLOWS


GLOWS

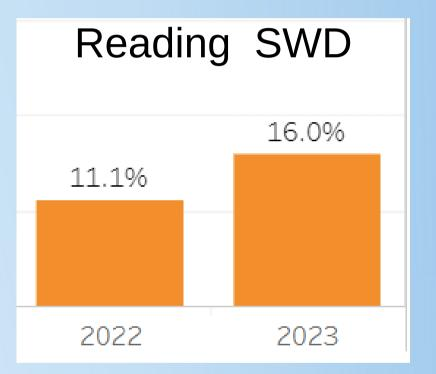
- GA DOE SUCCESS GRANT
- LETRS TRAINING
- AFTERSCHOOL ALLSTARS/PARTNERSHIPS
- PLCS (INSTRUCTIONAL COACHES/TEACHERS)
- COMMITMENT TO TEAMWORK THROUGHOUT THE BUILDING
 - ILT BOOK STUDY START WITH WHY

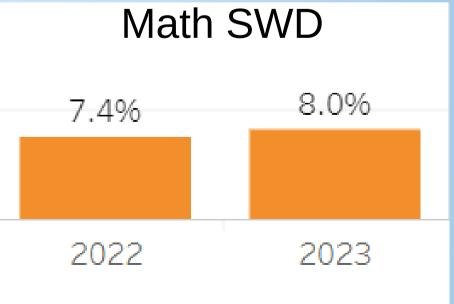
- STUDENT ENGAGEMENT IN CLASSROOMS
- TEACHER ENGAGEMENT
- COMPUTER SCIENCE LAB
- CEISMC SUPPORT KEISHA SIMMONS
 - MONDAY 8/7/2023
 - MONDAY 8/28/2023
- REAP

School F	Subject	Year	Grade	Count				
Harper- Archer ES	Math	2023	4	94	39%		29%	32%
			5	101	26%	30	0%	45%









ENROLLMENT

Projected Enrollment (K-5): 566 Enrollment as of 8/21/2023

PK-5: 520

K-5: 474

LEVELING IS BASED ON 15-DAY ENROLLMENT:


- There will be a negative impact on our budget.
- The amount of budget implication will be discussed in our September meeting.

Grade Level	Projected Enrollment	Current Enrollment	Difference
K	86	67	-19
1	91	87	-4
2	111	87	-24
3	80	78	-2
4	92	72	-20
5	106	83	-21
Total	566	474	-92

BEST PLACE TO WORK AND LEARN







Thank

TRAILBLAZERS